

## Trading With The BIG Money The COT Report



## **Brief Intro To The Futures Market**

#### **Brief Intro To The Futures Market**

A market in which participants buy and sell commodity/future contracts for delivery on a specified future date

The underlying assets can be physical commodities, currencies, securities or intangible financial instruments

Trading is conducted through open outcry in the pits or electronically



# Futures Market Participants

#### **Futures Market Participants**

**Commercials** 

**Non-Commercials** 

**Small Speculators** 

**Spread Traders** 



### **The Commercials**

#### The Commercials

a.k.a. Hedgers

Use futures and options to hedge price risk associated with their business

Not in the Futures Market to speculate

In the physical commodity markets, they are the Producers or Consumers

Tend to move in the opposite direction to the market

Control up to 80% of market liquidity

Most bullish at market bottoms and most bearish at tops



## The Non-Commercials

#### **The Non-Commercials**

a.k.a. Large Speculators

**Professional traders exceeding the CTFC reporting limits** 

**Hedge Funds; Commodity Funds; Pension Funds** 

**Typically trend followers** 

Often on the wrong side of the market at tops and bottoms



## The Non-Reportables

#### Non-Reportables

a.k.a. Small Speculators, Dumb Money

Market participants that do not exceed the CFTC reportable limit

Usually on the wrong side of the market at tops and bottoms



The Commitment Of Traders Report is published every Friday at 15.30 EST by the Commodity Futures Trading Commission (CFTC)

It can be downloaded free of charge at www.cftc.gov

The CFTC collects volume and open interest information from the largest players in each commodity market

First published in 1924

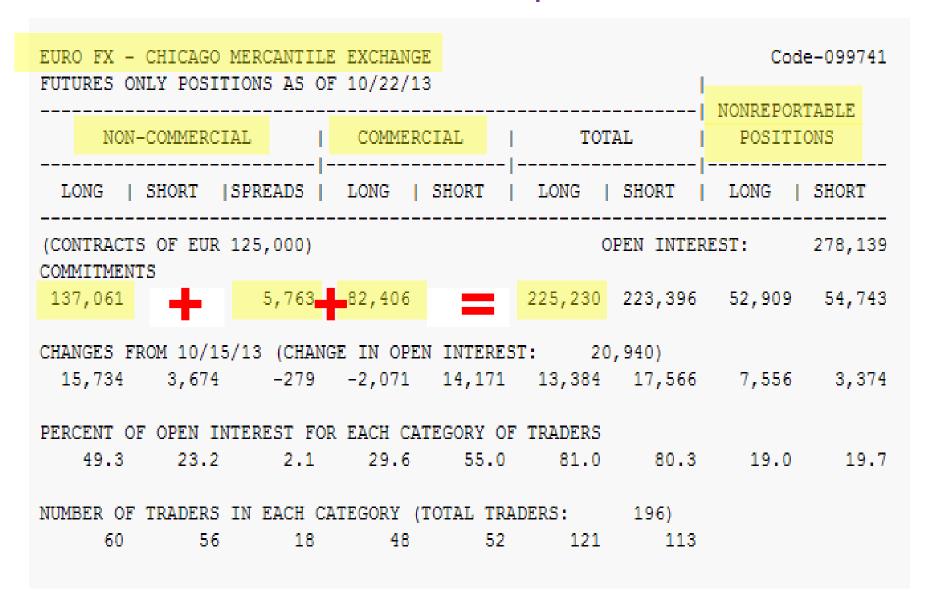
**Currency Futures traded since 1972** 

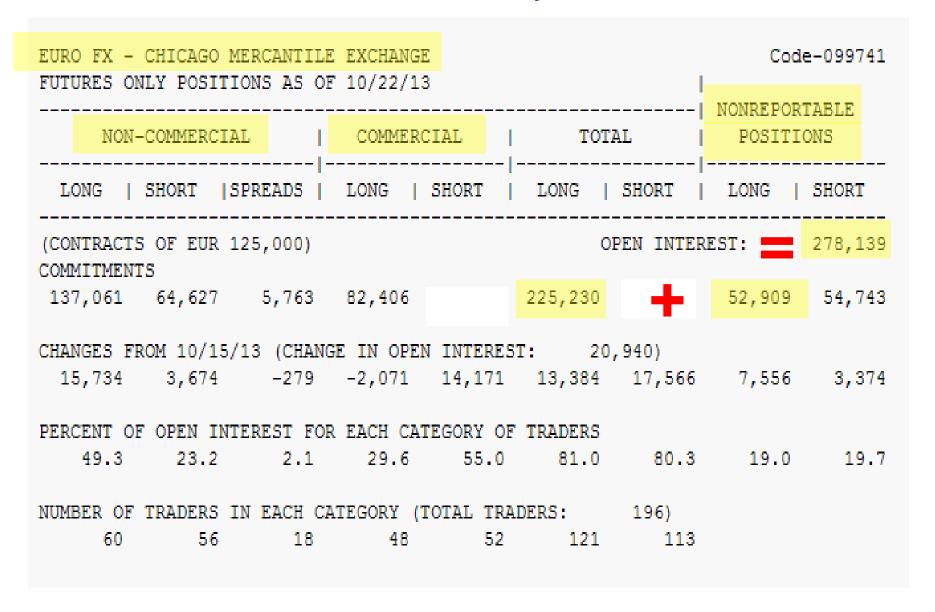
Published weekly since 2000

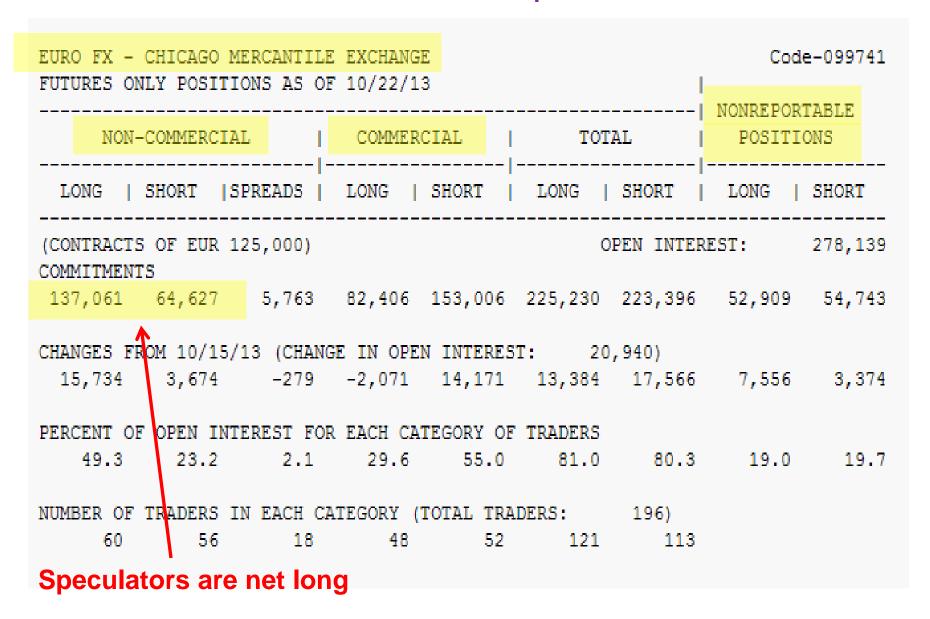
Data represents the open interest as of the previous Tuesday market close

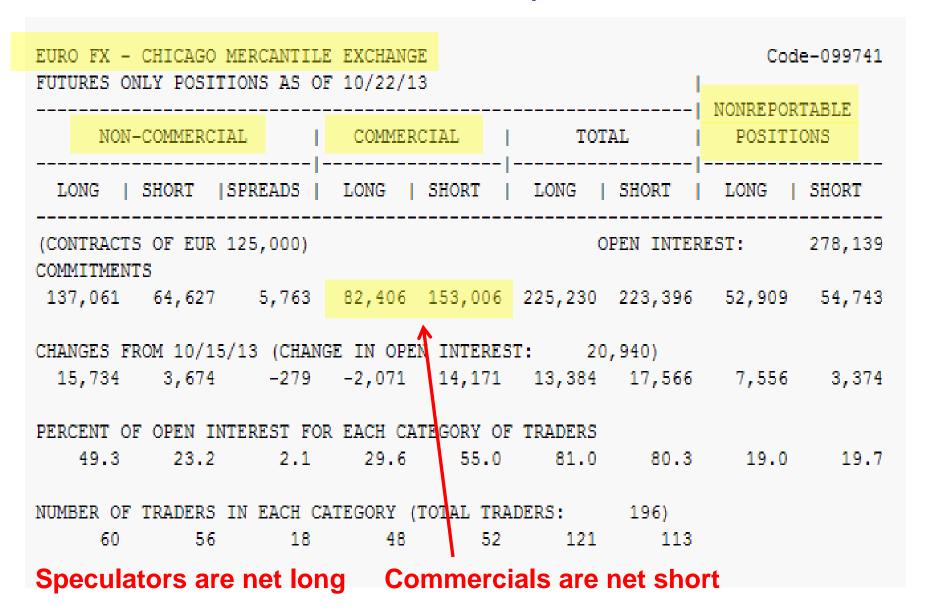


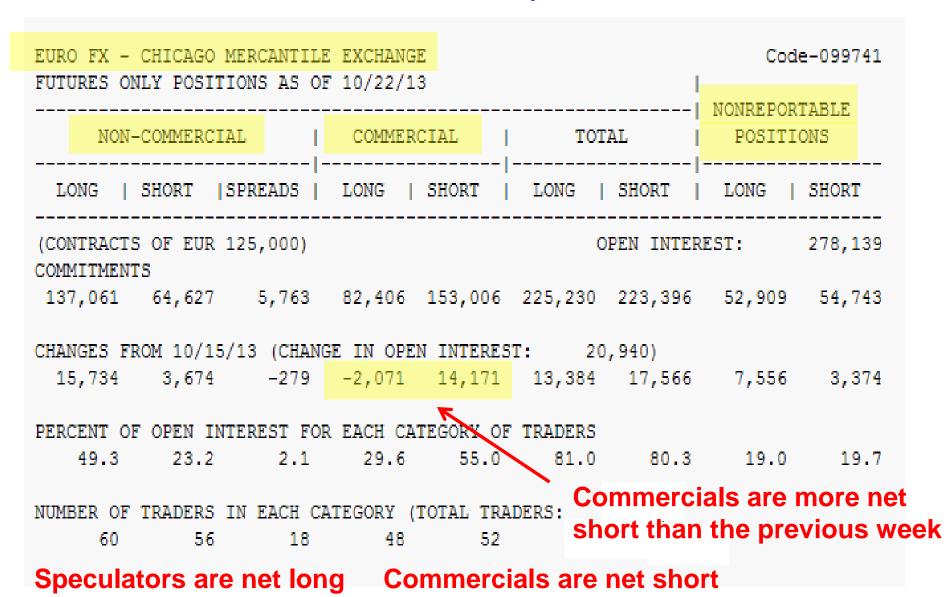
# Trading The Euro With The COT Report







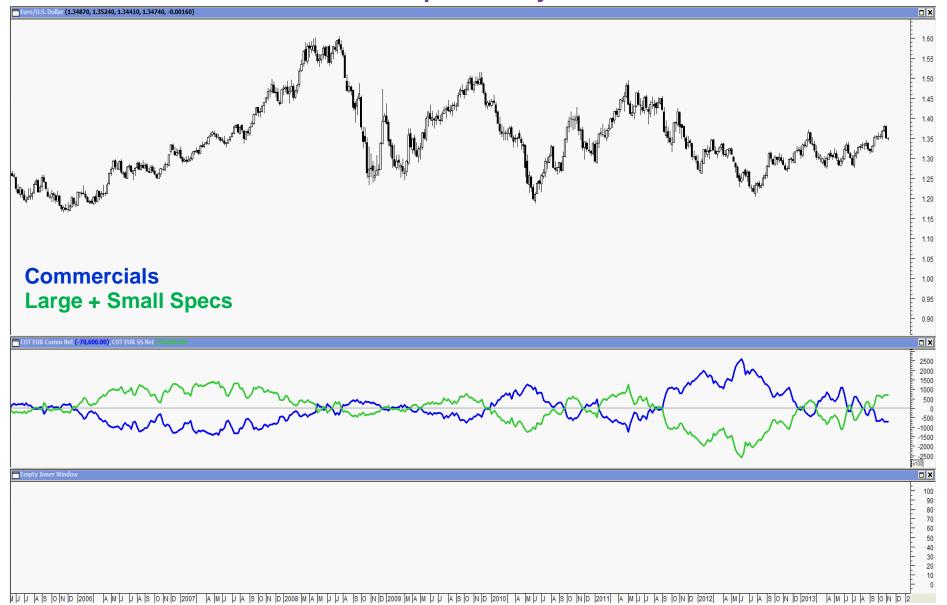




#### **EUR Spliced Futures Weekly**



Chart courtesy of timingcharts.com





#### The COT Oscillator

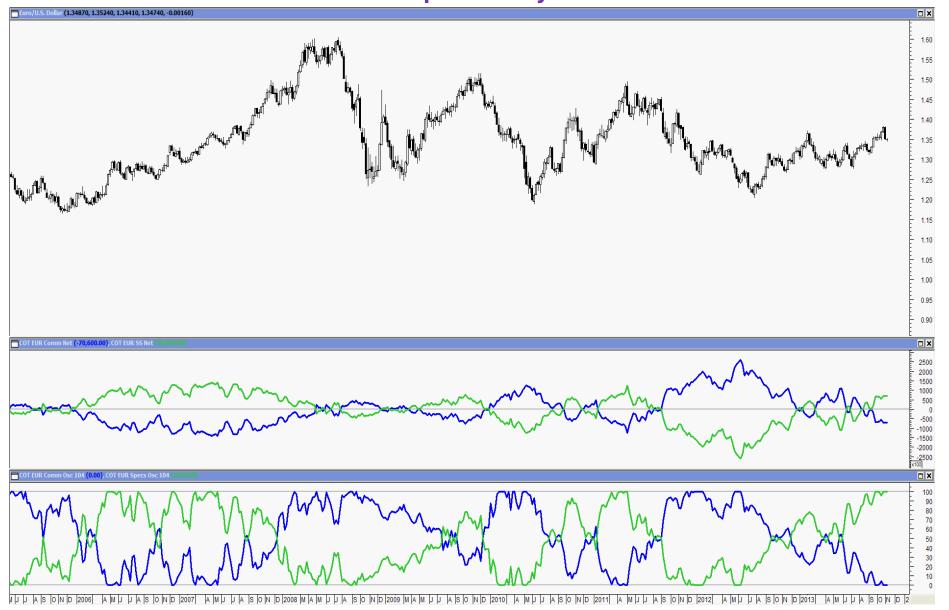
#### **Formula**

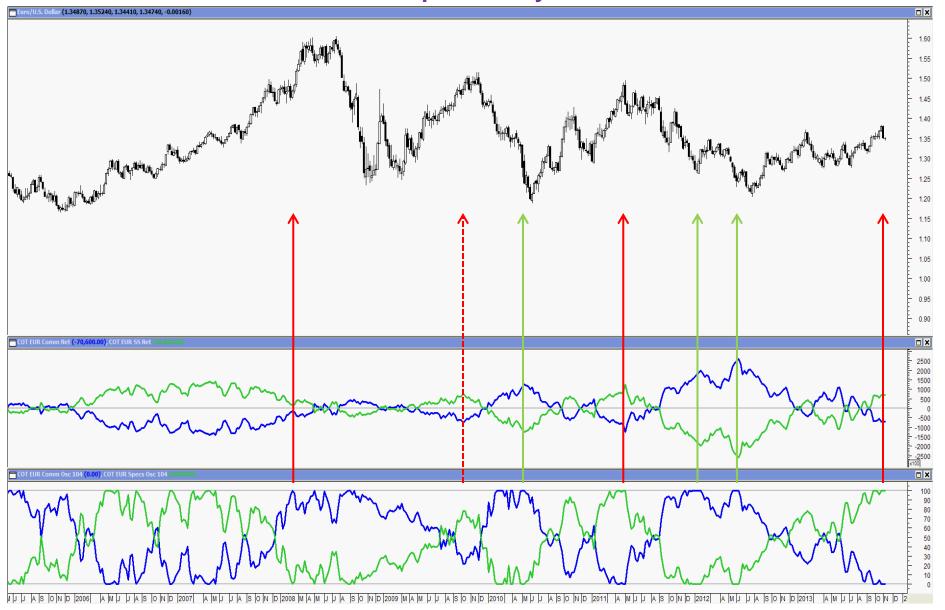
(Last Close – Lowest Low Over 104 Periods)

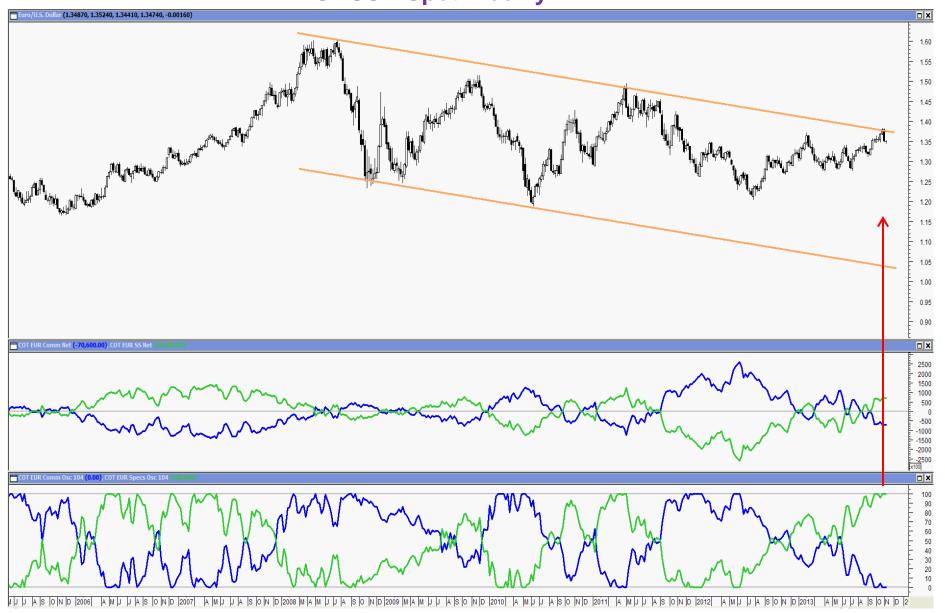
(Highest High Over 104 Periods – Lowest Low Over 104 Periods) x 100

#### Interpretation

100	Close is equal to the highest high over the previous two years
50	Close is halfway between the highest high and the lowest low over the previous two years
0	Close is equal to the lowest low over the previous two years







#### In Conclusion

The Futures Market leads the Cash Market

Unlike Spot FX, transaction volume information is provided by the Futures

At tops and bottoms, the Commercials are sometimes early but never late

Once the trend has changed, follow the Specs

Look for divergence at price extremes

The COT Report is NOT a timing tool:

use other techniques to enter and exit trades

#### Resources

#### Websites:

http://www.cftc.gov

http://www.timingcharts.com

#### **Further Reading:**

Larry Williams:

Trade Stocks And Commodities With The Insiders: Secrets Of The COT Report

#### **Contact Details:**

kevin@tradersandinvestorsclub.co.uk